

BATHROOM CLADDING

skin panels

Decoration and creativity to a further level

Far more than a bathroom cladding option. In addition to their functional role in covering walls or in the simple switch from a bathtub to a shower, Skin Panels offer a creative proposal for design and aesthetic renovation at a further level.

Panels take spaces on a new perspective, combining texture and colour with the existing elements in the bathroom, and increasing the possibilities of each space as far as your imagination will take you.

material and characteristics

Made of a non-slip, clean and hygienic material based on polyurethane resin, which allows perfect adaptation to the bathroom space and greater resistance and elasticity to impacts and breakage.



Nanobath technology

Prevents the reproduction of bacteria in wet areas.



Unique texture

Texture with slate finish that combines perfectly with our shower trays.



Made to measure

It can be made to measure and adapted to spaces such as columns.



Colours on demand

6 standard colours RAL (consultar disponibilidad de RAL personalizado) DEKOR designs.

Panel Silexpol®

(mixture of polyurethane resin and other minerals)

- Can be cut to measure.
- Mounted without aluminium profiles or finishing.
- Vertical panels can be cut in width and height.
- The varnishing on the panels is done by hand and there may be subtle differences in tone.
- The panel thickness allows flexibility for adaptation to irregularities in the wall surface.
- 100% waterproof, no membrane required.
- Easy to install using silicone, polyurethane putty or MS.
- Ultaviolet protection (UV).
- Easily reparable.

texture and colours

TEXTURE: Slate finish

COLOURS: 6 standard colours RAL and DEKOR designs

(consult the possibility of customising colours / RAL colour chart)

RAL 9003 RAL 9001 RAL 1001 RAL 7016 RAL 7037 RAL 7035

DEKOR designs

ARABESCO

MARQUINA



HALIFAX CALACATTA

ZAHA

DARK NOGAL

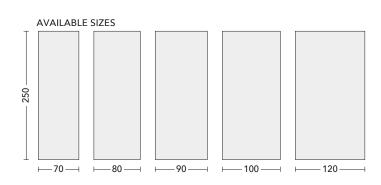
MICROCEMENTO

dimensions

WIDTH: From 70 cm. to 120 cm. (consult the posibility of custom-made for special spaces)

HEIGHT: 250 cm. THICKNESS: 0,6 cm.

No need of aluminium profiles for installation Possibility of vertical and horizontal installation

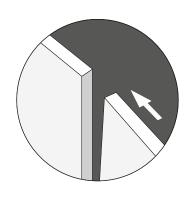


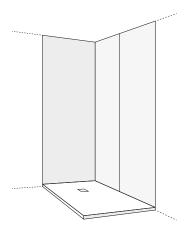
easy to install

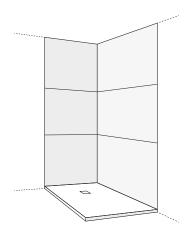
They are installed on the surface with an MS/Silicone adhesive.

On request, there is an optional "click" system with tongue and groove that facilitates its placement, leaving a minimum line of separation between panels that gives it a unique and continuous aesthetic.

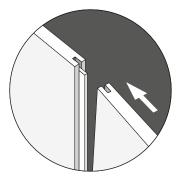
STANDAR SYSTEM





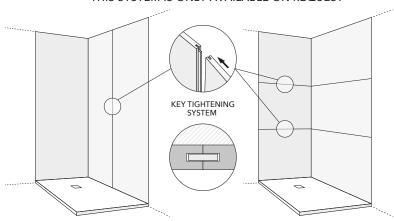


"CLIC" OPTIONAL SYSTEM



Sticking and/or sealing of the various elements should be performed using a silicone type sealant.

THIS SYSTEM IS ONLY AVAILABLE ON REQUEST



Approximate measurements, tolerance 5 mm.
This tolerance may be modified without prior warning Please contact your supplier for any additional queries.
Last revision 15/02/2023

















SKIN DON CLADDING BATHROOM CLADDING

